

PORTLAND PUBLIC SCHOOLS

Instructional Hours and Division 22 Compliance

OAR 581-022-2320

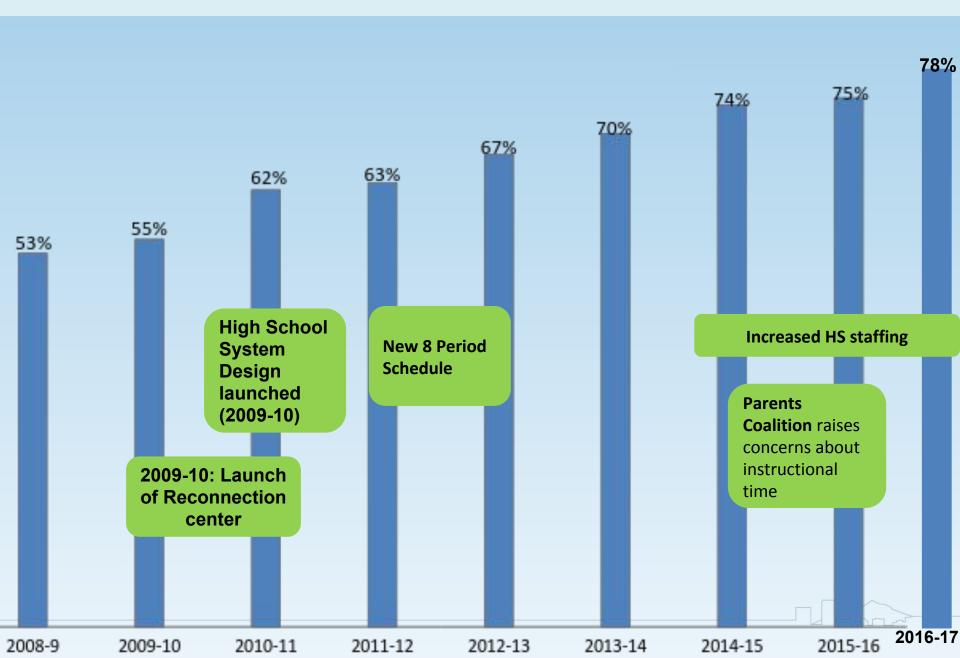


Background

- 2011 Implemented the 8 period schedule at all comprehensive schools.
- 2013 Parent Coalition Complaint
- 2014 ODE found only 51% of high school students taking a full day of classes
- 2015 State Board Enacted new instructional hours requirements



4-Year Cohort Graduation Rate





Requirements of 581-022-2320

Year	Requirement
2015-16	80% of students in the district must be scheduled to receive annually the minimum hours of instructional time
2016-17	85% of students in the district must be scheduled to receive annually the minimum hours of instructional time
2017-18	90% of students in the district must be scheduled to receive annually the minimum hours of instructional time
2018-19	92% of students in the district and 80% of all students at each school operated by the district must be scheduled to receive annually the minimum hours of instructional time



Policies and Next Steps

- Enact an AD requiring all 9th-11th graders enroll in a full schedule.
- High schools forecasted for this provision for the 2018-19 school year.
- Students are able to opt out with parental, counselor, and administrator approval, only if on track to graduate.





October 2017 Data

School		17-18 Students are Full-Time
Benson		67%
Cleveland		69%
Franklin Does		79%
Grant PCC	le PCC at	72%
Jefferson		72%
Lincoln		68%
Madison		82%
Roosevelt		84%
Wilson		67%
Summary		73%



Implications

- AD should result in us reaching roughly 80% of students taking a full load at each high school
- Some students do not want to take 8 classes as juniors
 - Even off track students may have legitimate reasons for not taking a full load.
- Students can earn up to 32 credits in 4 years.





State Proposed Exemptions

- 1. Seniors who have met graduation requirements.
- 2. Seniors who are on track for graduation
- 3. Students taking accelerated coursework (AP, IB, Dual Credit)
- 4. Alternative Schools





Recommendation

As per Staff Report on Instructional Time, we recommend you approval all exemptions

 Allows schools, counselors, and families to select the high school schedule for their students to ensure on time graduation and makes sense.

Has the support of all HS Administrators



PORTLAND PUBLIC SCHOOLS

	2017-18 Percent of Students Scheduled Full-Time			
School	Without Any Exemptions	All Exemptions		
Benson	67%	82%		
Cleveland	69%	97%		
Franklin	79%	93%		
Grant	72%	89%		
Jefferson	(without PCC) 72%	85%		
Lincoln	68%	91%		
Madison	82%	95%		
Roosevelt	84%	94%		
Wilson	67%	86%		
Total	73%	90%		

Students by Exemption

School	Completed Grad Req.	12th Grade On-Track	College Courses	AP Courses	IB Courses	Any Exemption
Benson	0	187	0	216	0	302
Cleveland	4	295	0	0	910	917
Franklin	0	299	0	626	9	734
Grant	1	314	22	527	0	729
Jefferson	1	98	154	0	0	154
Lincoln	1	345	0	0	866	936
Madison	0	227	77	355	0	487
Roosevelt	0	131	94	156	0	257
Wilson	0	237	0	487	0	557
Total	7	2,133	347	2,367	1,785	5,073

Proposed Exemption 1

- Waive the requirement for a full schedule for students who have earned all of the required credits for graduation.
- Will impact roughly 40 students across the system.

	2017-18 Percent of Students Scheduled Full-Time			
		All Exemptions EXCEPT		
School	Without Any Exemptions	Completed Grad. Req.	All Exemptions	
Benson	67%	82%	82%	
Cleveland	69%	97%	97%	
Franklin	79%	93%	93%	
Grant	72%	89%	89%	
Jefferson	72%	84%	85%	
Lincoln	68%	91%	91%	
Madison	82%	95%	95%	
Roosevelt	84%	94%	94%	
Wilson	67%	86%	86%	
Total	73%	90%	90%	



Proposed **Exemption 2**

- Waive the requirement for seniors who at the start of senior year are "on track" to graduate.
 - 2200 students

RTLAND PUBLIC SCHOOLS 2017-18 Percent of Students Scheduled Full-Time

		All Exceptions EXCEPT	
School	Without Any Exemptions	12th Grade On-Track	All Exemptions
Benson	67%	70%	82%
Cleveland	69%	74%	97%
Franklin	79%	78%	93%
Grant	72%	69%	89%
Jefferson	72%	75%	85%
Lincoln	68%	68%	91%
Madison	82%	81%	95%
Roosevelt	84%	84%	94%
Wilson	67%	72%	86%
Total	73%	74%	90%

PS PORTLAND PU

Proposed Exemption 3

- Students
 earning
 credits in
 accelerated
 learning
 classes (AP,
 IB, DC)
- 4499
 Students
 (without PCC)

BLIC SCHO 2017-18 Percent of Students Scheduled Full-Time					
		All Ex			
School	W/O Any Exemptions	College Courses	AP Courses	IB Courses	AII Exemptions
Benson	67%	82%	77%	82%	82%
Cleveland	69%	97%	97%	80%	97%
Franklin	79%	93%	90%	93%	93%
Grant	72%	89%	86%	89%	89%
Jefferson	72%	81%	85%	85%	85%
Lincoln	68%	91%	91%	81%	91%
Madison	82%	93%	93%	95%	95%
Roosevelt	84%	93%	94%	94%	94%
Wilson	67%	86%	76%	86%	86%
Total	73%	90%	87%	86%	90%

IN PARTIE

Proposed Waiver 4 Iternative Education Only

- Alternative Education Only
 The school district may request permission to exempt an alternative education program from the OAR requirement
- 2016-17 School Year
 - 448 Graduates and Completers

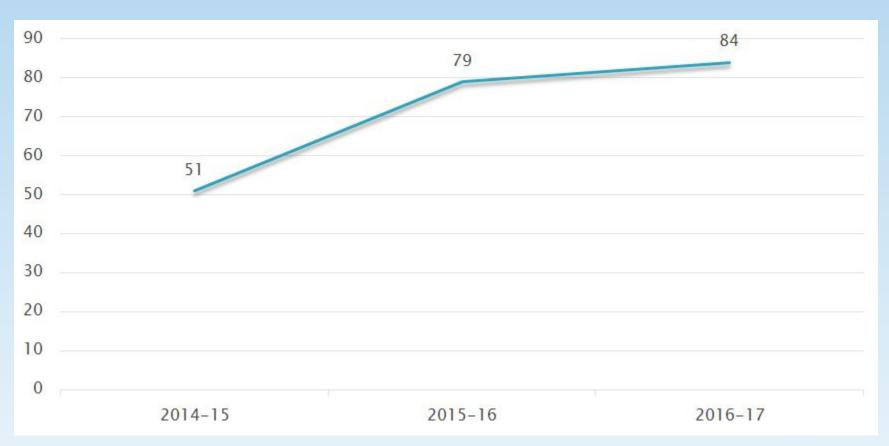
84 Alliance Alternative HS
28 Alliance @Meek, 56 Alliance @ Benson
26 Metropolitan Learning Center
338 Contracted Alternative Schools (adds to comprehensive rates)

- Re-engagement and drop-out recovery to over 1000 6-12th Grade students annually
- Current full schedule rates are between 20-30% due to the needs of the students and many have re-engaged because these programs offer a flexible schedule.



Alliance Alt. High School 3 Yr. Trend

35% increase in the Number of Graduates

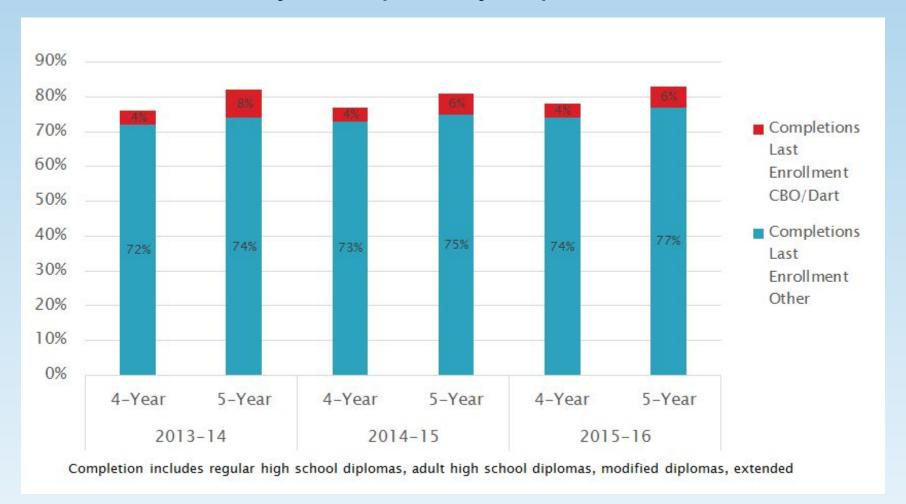






Contracted Alternative Schools (CBOs) and Day and Residential Treatment (DART) School's positive impact

on 4 and 5 year Completion by last point of enrollment





Fiscal Impact

School	% of 2017-18 Students Full-Time (if 9-11 graders all took 8 classes)	General Fund Equity FTE allocated for 2018-	Projected Enrollment	Poverty (%DC)	2016-17 Four-year Grad Rates (most recent available to show)
Benson	85%	7.50	1061	31%	87%
Cleveland	83%		1664	14%	88%
Franklin	85%	11.00	1677	28%	85 <mark>%</mark>
Grant	82%		1478	9%	92%
Jefferson	87%	7.00	633	40%	83%
Lincoln	81%		1742	4%	95%
Madison	86%	9.50	1108	39%	81%
Roosevelt	87%	8.50	897	48%	73%
Wilson	83%		1480	12%	88%

